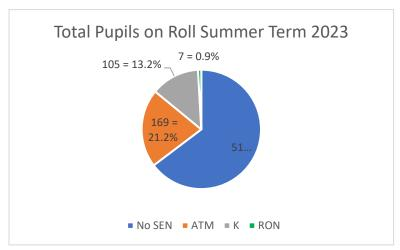
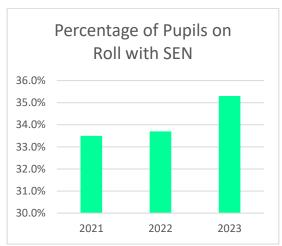
SEN Information Report Data






Inclusion Register Numbers and Categories

Category	Need	Total
ATM	ASC	10
	SEMH	62
	SPLD	75
	HI/VI	5
	Physical/Medical/Other	17
K- SEN		
support	ASC	5
	SEMH	59
	SPLD	18
	HI/VI	2
	Physical/Medical	21
RON	ASC	6
	SEMH	1

Exam Results



Pupils In Other Vulnerable Groups

Pupils in Other Vulnerable Groups	Overall number of pupils	Number of pupils in this category with SEN	Percentage of pupils with SEN in this category
EAL	119	19	16.0%
Jersey Premium	128	50	39.0%
Summer Born (1st April to 1st August)	281	115	40.9%